Lecture 16 November 1, 2023

Noisy vs. Noiseless

- Noiseless: covert channel uses resource available only to sender, receiver
- Noisy: covert channel uses resource available to others as well as to sender, receiver
 - Idea is that others can contribute extraneous information that receiver must filter out to "read" sender's communication

Defending Against Covert Channels

- Add lots of noise
 - The idea is to prevent the receiver from being able to pick up the signal the sender is sending
- Make the events regular
 - Similar to adding noise, this hides the signal in the regularity

Vulnerability Classification

- Describe flaws from differing perspectives
 - Exploit-oriented
 - Hardware, software, interface-oriented
- Goals vary; common ones are:
 - Specify, design, implement computer system without vulnerabilities
 - Analyze computer system to detect vulnerabilities
 - Address any vulnerabilities introduced during system operation
 - Detect attempted exploitations of vulnerabilities

Example Flaws

- Use these to compare classification schemes
- First one: race condition (xterm)
- Second one: buffer overflow on stack leading to execution of injected code (fingerd)
- Both are very well known, and fixes available!
 - And should be installed everywhere ...

Flaw #1: xterm

- xterm emulates terminal under X11 window system
 - Must run as root user on UNIX systems
 - No longer universally true; reason irrelevant here
- Log feature: user can log all input, output to file
 - User names file
 - If file does not exist, xterm creates it, makes owner the user
 - If file exists, xterm checks user can write to it, and if so opens file to append log to it

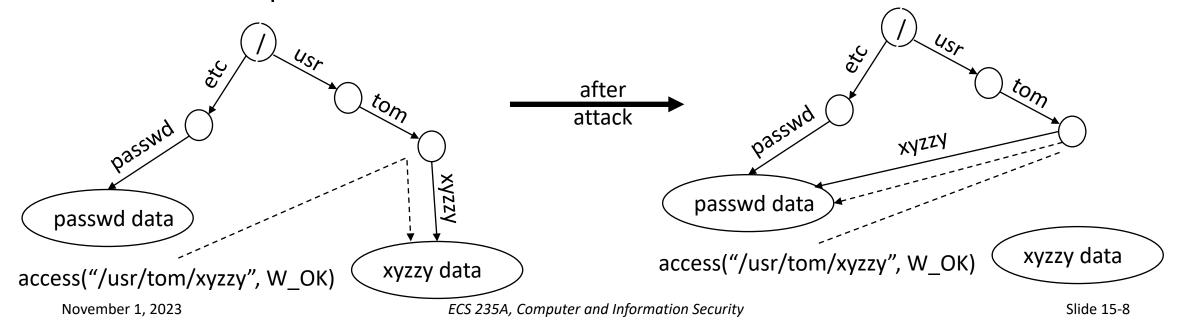
File Exists

- Check that user can write to file requires special system call
 - Because root can append to any file, check in open will always succeed

```
Check that user can write to file "/usr/tom/X"
```

Problem

- Binding of file name "/usr/tom/X" to file object can change between first and second lines
 - left is at access; right is at open
 - Note file opened is not file checked

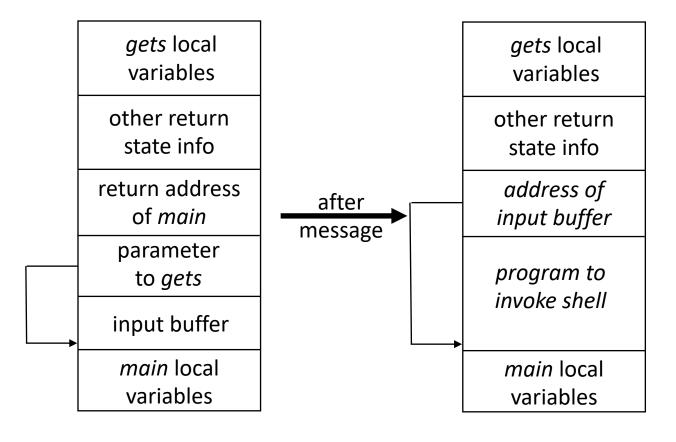


Flaw #2: fingerd

- Exploited by Internet Worm of 1988
 - Recurs in many places, even now
- finger client send request for information to server fingerd (finger daemon)
 - Request is name of at most 512 chars
 - What happens if you send more?

Buffer Overflow

- Extra chars overwrite rest of stack, as shown
- Can make those chars change return address to point to beginning of buffer
- If buffer contains small program to spawn shell, attacker gets shell on target system



Frameworks

- Goals dictate structure of classification scheme
 - Guide development of attack tool ⇒ focus is on steps needed to exploit vulnerability
 - Aid software development process ⇒ focus is on design and programming errors causing vulnerabilities
- Following schemes classify vulnerability as n-tuple, each element of n-tuple being classes into which vulnerability falls
 - Some have 1 axis; others have multiple axes

Research Into Secure Operating Systems (RISOS)

- Goal: aid computer, system managers in understanding security issues in OSes, and help determine how much effort required to enhance system security
- Attempted to develop methodologies and software for detecting some problems, and techniques for avoiding and ameliorating other problems
- Examined Multics, TENEX, TOPS-10, GECOS, OS/MVT, SDS-940, EXEC-8

Classification Scheme

- Incomplete parameter validation
- Inconsistent parameter validation
- Implicit sharing of privileged/confidential data
- Asynchronous validation/inadequate serialization
- Inadequate identification/authentication/authorization
- Violable prohibition/limit
- Exploitable logic error

Incomplete Parameter Validation

- Parameter not checked before use
- Example: emulating integer division in kernel (RISC chip involved)
 - Caller provided addresses for quotient, remainder
 - Quotient address checked to be sure it was in user's protection domain
 - Remainder address not checked
 - Set remainder address to address of process' level of privilege
 - Compute 25/5 and you have level 0 (kernel) privileges
- Check for type, format, range of values, access rights, presence (or absence)

Inconsistent Parameter Validation

- Each routine checks parameter is in proper format for that routine but the routines require different formats
- Example: each database record 1 line, colons separating fields
 - One program accepts colons, newlines as pat of data within fields
 - Another program reads them as field and record separators
 - This allows bogus records to be entered

Legacy of RISOS

- First funded project examining vulnerabilities
- Valuable insight into nature of flaws
 - Security is a function of site requirements and threats
 - Small number of fundamental flaws recurring in many contexts
 - OS security not critical factor in design of OSes
- Spurred additional research efforts into detection, repair of vulnerabilities

Program Analysis (PA)

- Goal: develop techniques to find vulnerabilities
- Tried to break problem into smaller, more manageable pieces
- Developed general strategy, applied it to several OSes
 - Found previously unknown vulnerabilities

Classification Scheme

- Improper protection domain initialization and enforcement
 - Improper choice of initial protection domain
 - Improper isolation of implementation detail
 - Improper change
 - Improper naming
 - Improper deallocation or deletion
- Improper validation
- Improper synchronization
 - Improper indivisibility
 - Improper sequencing
- Improper choice of operand or operation

Improper Choice of Initial Protection Domain

- Initial incorrect assignment of privileges, security and integrity classes
- Example: on boot, protection mode of file containing identifiers of all users can be altered by any user
 - Under most policies, should not be allowed

Improper Isolation of Implementation Detail

- Mapping an abstraction into an implementation in such a way that the abstraction can be bypassed
- Example: virtual machines modulate length of time CPU is used by each to send bits to each other
- Example: Having raw disk accessible to system as ordinary file, enabling users to bypass file system abstraction and write directly to raw disk blocks

Improper Change

- Data is inconsistent over a period of time
- Example: xterm flaw
 - Meaning of "/usr/tom/X" changes between access and open
- Example: parameter is validated, then accessed; but parameter is changed between validation and access
 - Burroughs B6700 allowed allowed this

Improper Naming

- Multiple objects with same name
- Example: Trojan horse
 - loadmodule attack discussed earlier; "bin" could be a directory or a program
- Example: multiple hosts with same IP address
 - Messages may be erroneously routed

Improper Deallocation or Deletion

- Failing to clear memory or disk blocks (or other storage) after it is freed for use by others
- Example: program that contains passwords that a user typed dumps core
 - Passwords plainly visible in core dump

Improper Validation

- Inadequate checking of bounds, type, or other attributes or values
- Example: fingerd's failure to check input length

Improper Indivisibility

- Interrupting operations that should be uninterruptable
 - Often: "interrupting atomic operations"
- Example: mkdir flaw (UNIX Version 7)
 - Created directories by executing privileged operation to create file node of type directory, then changed ownership to user
 - On loaded system, could change binding of name of directory to be that of password file after directory created but before change of ownership
 - Attacker can change administrator's password

Improper Sequencing

- Required order of operations not enforced
- Example: one-time password scheme
 - System runs multiple copies of its server
 - Two users try to access same account
 - Server 1 reads password from file
 - Server 2 reads password from file
 - Both validate typed password, allow user to log in
 - Server 1 writes new password to file
 - Server 2 writes new password to file
 - Should have every read to file followed by a write, and vice versa; not two reads or two writes to file in a row

Improper Choice of Operand or Operation

- Calling inappropriate or erroneous instructions
- Example: cryptographic key generation software calling pseudorandom number generators that produce predictable sequences of numbers

Legacy

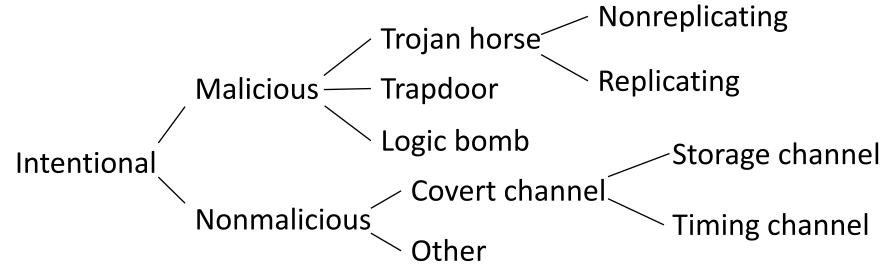
- First to explore automatic detection of security flaws in programs and systems
- Methods developed but not widely used
 - Parts of procedure could not be automated
 - Complexity
 - Procedures for obtaining system-independent patterns describing flaws not complete

NRL Taxonomy

Goals:

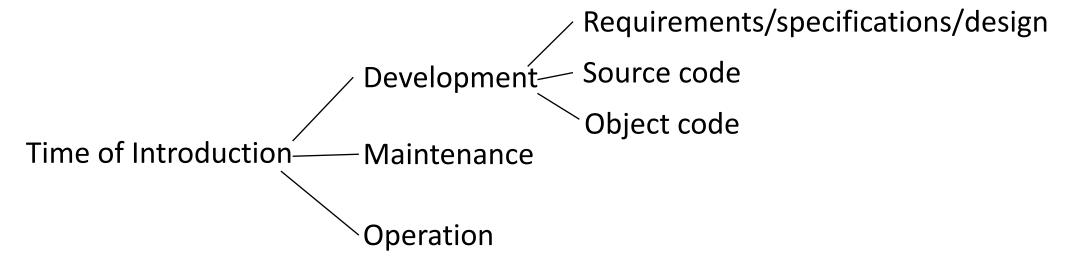
- Determine how flaws entered system
- Determine when flaws entered system
- Determine where flaws are manifested in system
- 3 different schemes used:
 - Genesis of flaws
 - Time of flaws
 - Location of flaws

Genesis of Flaws



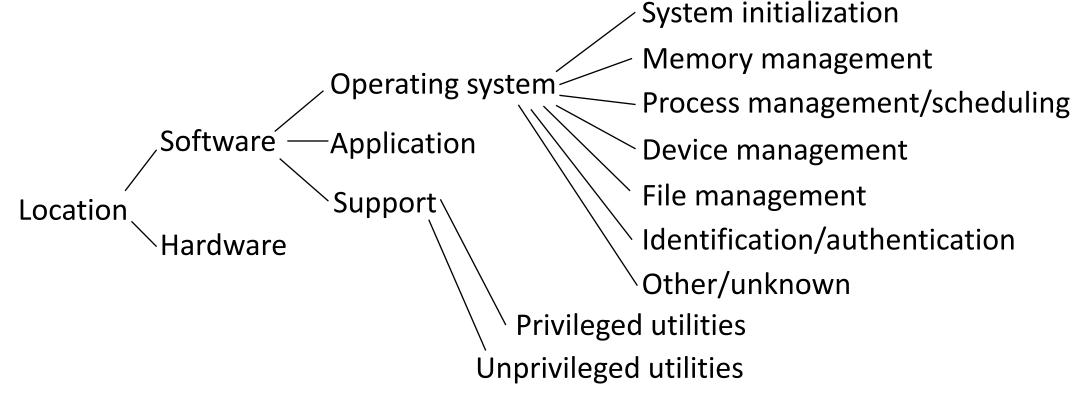
- Inadvertent (unintentional) flaws classified using RISOS categories; not shown above
 - If most inadvertent, better design/coding reviews needed
 - If most intentional, need to hire more trustworthy developers and do more security-related testing

Time of Flaws



- Development phase: all activities up to release of initial version of software
- Maintenance phase: all activities leading to changes in software performed under configuration control
- Operation phase: all activities involving patching and not under configuration control

Location of Flaw



 Focus effort on locations where most flaws occur, or where most serious flaws occur

Legacy

- Analyzed 50 flaws
- Concluded that, with a large enough sample size, an analyst could study relationships between pairs of classes
 - This would help developers focus on most likely places, times, and causes of flaws
- Focused on social processes as well as technical details
 - But much information required for classification not available for the 50 flaws

Aslam's Model

- Goal: treat vulnerabilities as faults and develop scheme based on fault trees
- Focuses specifically on UNIX flaws
- Classifications unique and unambiguous
 - Organized as a binary tree, with a question at each node. Answer determines branch you take
 - Leaf node gives you classification
- Suited for organizing flaws in a database

Top Level

- Coding faults: introduced during software development
 - Example: fingerd's failure to check length of input string before storing it in buffer
- Emergent faults: result from incorrect initialization, use, or application
 - Example: allowing message transfer agent to forward mail to arbitrary file on system (it performs according to specification, but results create a vulnerability)

Coding Faults

- Synchronization errors: improper serialization of operations, timing window between two operations creates flaw
 - Example: xterm flaw
- Condition validation errors: bounds not checked, access rights ignored, input not validated, authentication and identification fails
 - Example: fingerd flaw

Emergent Faults

- Configuration errors: program installed incorrectly
 - Example: tftp daemon installed so it can access any file; then anyone can copy any file
- Environmental faults: faults introduced by environment
 - Example: on some UNIX systems, any shell with "-" as first char of name is interactive, so find a setuid shell script, create a link to name "-gotcha", run it, and you has a privileged interactive shell

Legacy

- Tied security flaws to software faults
- Introduced a precise classification scheme
 - Each vulnerability belongs to exactly 1 class of security flaws
 - Decision procedure well-defined, unambiguous

Comparison and Analysis

- Point of view
 - If multiple processes involved in exploiting the flaw, how does that affect classification?
 - xterm, fingerd flaws depend on interaction of two processes (xterm and process to switch file objects; fingerd and its client)
- Levels of abstraction
 - How does flaw appear at different levels?
 - Levels are abstract, design, implementation, etc.

xterm and PA Classification

- Implementation level
 - xterm: improper change
 - attacker's program: improper deallocation or deletion
 - operating system: improper indivisibility

xterm and PA Classification

- Consider higher level of abstraction, where directory is simply an object
 - create, delete files maps to writing; read file status, open file maps to reading
 - operating system: improper sequencing
 - During read, a write occurs, violating Bernstein conditions
- Consider even higher level of abstraction
 - attacker's process: improper choice of initial protection domain
 - Should not be able to write to directory containing log file
 - Semantics of UNIX users require this at lower levels

xterm and RISOS Classification

- Implementation level
 - xterm: asynchronous validation/inadequate serialization
 - attacker's process: exploitable logic error and violable prohibition/limit
 - operating system: inconsistent parameter validation

xterm and RISOS Classification

- Consider higher level of abstraction, where directory is simply an object (as before)
 - all: asynchronous validation/inadequate serialization
- Consider even higher level of abstraction
 - attacker's process: inadequate identification/authentication/authorization
 - Directory with log file not protected adequately
 - Semantics of UNIX require this at lower levels

xterm and NRL Classification

- Time, location unambiguous
 - Time: during development
 - Location: Support:privileged utilities
- Genesis: ambiguous
 - If intentional:
 - Lowest level: inadvertent flaw of serialization/aliasing
 - If unintentional:
 - Lowest level: nonmalicious: other
 - At higher levels, parallels that of RISOS

xterm and Aslam's Classification

- Implementation level
 - attacker's process: object installed with incorrect permissions
 - attacker's process can delete file
 - xterm: access rights validation error
 - xterm doesn't properly validate file at time of access
 - operating system: improper or inadequate serialization error
 - deletion, creation should not have been interspersed with access, open
 - Note: in absence of explicit decision procedure, all could go into class race condition

The Point

- The schemes lead to ambiguity
 - Different researchers may classify the same vulnerability differently for the same classification scheme
- Not true for Aslam's, but that misses connections between different classifications
 - xterm is race condition as well as others; Aslam does not show this

fingerd and PA Classification

- Implementation level
 - fingerd: improper validation
 - attacker's process: improper choice of operand or operation
 - operating system: improper isolation of implementation detail

fingerd and PA Classification

- Consider higher level of abstraction, where storage space of return address is object
 - operating system: improper change
 - fingerd: improper validation
 - Because it doesn't validate the type of instructions to be executed, mistaking data for valid ones
- Consider even higher level of abstraction, where security-related value in memory is changing and data executed that should not be executable
 - operating system: improper choice of initial protection domain

fingerd and RISOS Classification

- Implementation level
 - fingerd: incomplete parameter validation
 - attacker's process: violable prohibition/limit
 - operating system: inadequate identification/authentication/authorization

fingerd and RISOS Classification

- Consider higher level of abstraction, where storage space of return address is object
 - operating system: asynchronous validation/inadequate serialization
 - fingerd: inadequate identification/authentication/authorization
- Consider even higher level of abstraction, where security-related value in memory is changing and data executed that should not be executable
 - operating system: inadequate identification/authentication/authorization

fingerd and NRL Classification

- Time, location unambiguous
 - Time: during development
 - Location: support: privileged utilities
- Genesis: ambiguous
 - Known to be inadvertent flaw
 - Parallels that of RISOS

fingerd and Aslam Classification

- Implementation level
 - fingerd: boundary condition error
 - attacker's process: boundary condition error
 - operating system: environmental fault
 - If decision procedure not present, could also have been access rights validation errors

Standards

- Descriptive databases used to identify vulnerabilities and weaknesses
- Examples:
 - Common Vulnerabilities and Exposures (CVE)
 - Common Weaknesses and Exposures (CWE)

CVE

- Goal: create a standard identification catalogue for vulnerabilities
 - So different vendors can identify vulnerabilities by one common identifier
 - Created at MITRE Corp.
- Governance
 - CVE Board provides input on nature of specific vulnerabilities, determines whether 2 reported vulnerabilities overlap, and provides general direction and very high-level management
 - Numbering Authorities assign CVE numbers within a distinct scope, such as for a particular vendor
- CVE Numbers: CVE-year-number
 - Number begins at 1 each year, and is at least 4 digits

Structure of Entry

Main fields:

- CVE-ID: CVE identifier
- Description: what is the vulnerability
- References: vendor and CERT security advisories
- Date Entry Created: year month day as a string of 8 digits

Example: Buffer Overflow in GNU C Library

CVE-ID: CVE-2016-3706

Description: Stack-based buffer overflow in the getaddrinfo function in sysdeps/posix/getaddrinfo.c in the GNU C Library (aka glibc or libc6) allows remote attackers to cause a denial of service (crash) via vectors involving hostent conversion. NOTE: this vulnerability exists because of an incomplete fix for CVE-2013-4458

References:

- CONFIRM:https://sourceware.org/bugzilla/show_bug.cgi?id=20010
- CONFIRM:https://sourceware.org/git/gitweb.cgi?p=glibc.git;h=4ab2ab03d4351914ee53248dc5aef4a8c88ff8b9
- CONFIRM:http://www-01.ibm.com/support/docview.wss?uid=swg21995039
- CONFIRM:https://source.android.com/security/bulletin/2017-12-01
- SUSE:openSUSE-SU-2016:1527
- URL:http://lists.opensuse.org/opensuse-updates/2016-06/msg00030.html
- SUSE:openSUSE-SU-2016:1779
- URL:http://lists.opensuse.org/opensuse-updates/2016-07/msg00039.html
- BID:88440
- URL:http://www.securityfocus.com/bid/88440
- BID:102073
- URL:http://www.securityfocus.com/bid/102073

Assigning CNA: N/A

Date Entry Created: 20160330

CVE Use

- CVE database begun in 1999
 - Contains some vulnerabilities from before 1999
- Currently over 82,000 entries
- Used by over 150 organizations
 - Security vendors such as Symantec, Trend Micro, Tripwire
 - Software and system vendors such as Apple, Juniper Networks, Red Hat, IBM
 - Other groups such as CERT/CC, U.S. NIST, and internationally

CWE

- Database listing weaknesses underlying CVE vulnerabilities
 - Developed by CVE list developers, with help from NIST, vulnerabilities research community
- Organized as a list
 - Can also be viewed as a graph as some weaknesses are refinements of others
 - Not a tree as some nodes have multiple parents

Types of Entries

- Category entry: identifies set of entries with a characteristic of the current entry
- Chain entry: sequence of distinct weaknesses that can be linked together within software
 - One weakness can create necessary conditions to enable another weakness to be exploited
- Compound element composite entry: multiple weaknesses that must be present to enable an exploit
- View entry: view of the CWE database for particular weakness or set of weaknesses.
- Weakness variant entry: weakness described in terms of a particular technology or language
- Weakness base entry: more abstract description of weakness than a weakness variant entry, but in sufficient detail to lead to specific methods of detection and remediation
- Weakness class: describes weakness independently of any specific language or technology.

Examples

- CWE-631, Resource-Specific Weaknesses (a view entry)
 - Child: CWE-632, Weaknesses that Affect Files or Directories
 - Child: CWE-633, Weaknesses that Affect Memory
 - Child: CWE-634, Weaknesses that Affect System Processes
- CWE-680, Integer Overflow to Buffer Overflow (a chain entry)
 - Begins with integer overflow (CWE-190)
 - Leads to failure to restrict some operations to bounds of buffer (CWE-119)
- CWE-61, UNIX Symbolic Link (Symlink) Following (a composite entry)
 - Requires 5 weaknesses to be present before it can be exploited
 - CWE-362, CWE-340, CWE-216, CWE-386, CWE-732

Abstraction Level of Weaknesses

 Goal is to avoid problem of different classifications depending on the layer of abstraction

• Levels:

- Class: weakness at an abstract level, independent of any programming language or environment
- Base: weakness at an abstract level, with enough detail to enable development of methods of detection, prevention, remediation
- Variant: weakness at a low level, usually tied to specific technology, system, programming language
- Useful demarcation of vulnerabilities related to design, implementation, or both